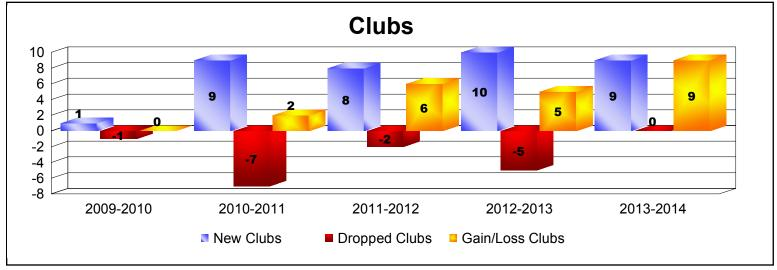
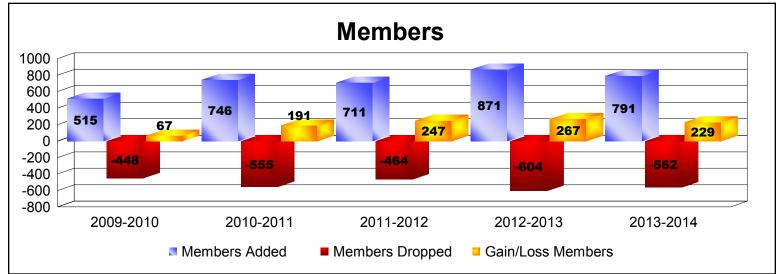
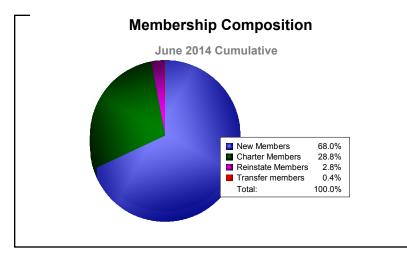
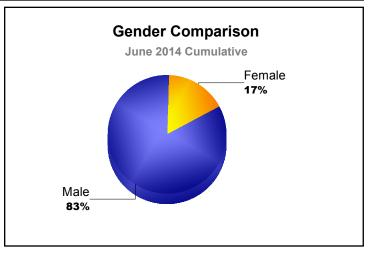
District 324B4 As of June 2014 Cumulative

Year	New Clubs	Dropped Clubs	Gain/ Loss Clubs	New Members	Charter Members	Reinstate Members	Transfer Members	Total Member Added	Total Members Dropped	Gain/ Loss Members
2009-2010	1	-1	0	429	62	18	6	515	-448	67
2010-2011	9	-7	2	427	257	62	0	746	-555	191
2011-2012	8	-2	6	478	200	30	3	711	-464	247
2012-2013	10	-5	5	482	327	57	5	871	-604	267
2013-2014	9	0	9	538	228	22	3	791	-562	229
Average	7	-3	4	471	215	38	3	727	-527	200









MBR0065 Page 1 of 1 9/2/2014 12:30:33PM